DATE: 2019.10.30.

**Drawing No. : SC-GG245** 

# **DATA SHEET**

PRODUCTS	Green-Cap (Electric Double Layer Capacitor)
ITEM	DS 2.7V 25F (Ø16 × L25) Part No. DS5U256W16025BB
REMARK	

COMPANY	SAMWHA ELECTRIC		
TEL	82-43-261-0200		
ADDRESS	3, Bongmyeong-ro, Heungdeok-gu, Cheongju-si, Chungcheongbuk-do, Korea		

Approved by k. c. Fom

ho

**Technical team manager** 



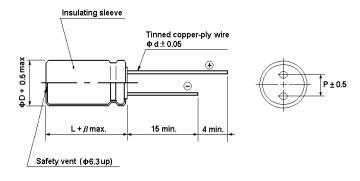
- Green-Cap is brand of SAMWHA's electric double layer capacitor(EDLC).
- Electric double layer capacitor(EDLC) is a next generation energy storage device.

# DS5U256W16025BB

#### **FEATURE**

- Endurance : 2.7V 65°C 1000hours
- The small size and high capacitance, low resistance
- · Charge and discharge efficiency are higher than in batteries

#### **DIMENSIONS**



ØD	L	Р	Ød	β
16	25	7.5	0.8	2.0

#### PRODUCTS SPECIFICATION

Rated	Capacitance	ESR, 1kHz	ESR, DC L/C(72hr)	L/C(72hr) (mA Max.)	Specific	Energy	Weight	Volume	Dimension
Voltage	(F)	(mΩ)	(mΩ)		(Wh/kg)	(Wh/L)	(g)	(mℓ)	ØD×L(mm)
2.7	25	15	25	0.068	3.78	5.04	6.7	5.0	16 × 25



## PRODUCTS CHARACTRISTIC

CAPACITANCE	
Nominal Capacitance	25 F
Capacitance tolerance	0 ~ +20%
VOLTAGE	
Rated voltage	2.7V
Surge voltage	2.85V
TEMPERATURE	
Operating temperature range	-40~+65°C
Storage temperature range	-40~+65°C
Temperature characteristics	
Capacitance change	±5% (at 20℃)
Internal resistance change	±50% (at 20℃)
RESISTANCE	
AC ESR(1KHz)	15 mΩ
DC ESR	25 mΩ
CURRENT	
Leakage current After 72hr at 25°C. Initial leakage current can be higher.	0.068 mA
Maximum continuous current	1.64 A
Maximum peak current (1 sec.)	20.8 A

ENDURANCE					
Endurance After 1,000hr application of rated voltage at 65°C					
Capacitance change	Within ±30% of specified value				
Internal resistance change	Within 100% of specified value				
Life test After 10 years at rated voltage and 25°C					
Capacitance change	< 30%				
Internal resistance change	< 100%				
CYCLES					
Capacitors cycles between rated voltage under cor (500,000cycles)	nstant current at 25°C				
Capacitance change	< 30%				
Internal resistance change	< 100%				
MARKING					
SAMWHA trade mark & series identification					
Rated voltage					
Capacitance value (Marking)	2.7V 25 F				
Sleeve color : Black Print color : Gold	DS (W)				



#### **PERFORMANCE**

**Test environmental conditions** 

- Ambient temperature : 25±2°C, Relative humidity : 60~70%, Air pressure : 86~106kPa

No	ITEM	TEST CONDITION			SPECIFICATION
1	Rated voltage				See the table "PRODUCTS CHARACTRISTIC"
2	Capacitance (tolerance)	To see mea	sure method (See No. 11)		See the table "PRODUCTS CHARACTRISTIC"
3	Internal resistance	To see mea	sure method (See No. 12)		See the table "PRODUCTS CHARACTRISTIC"
4	Leakage current (After 72hr at 25°C)	To see measure method (See No. 13)			See the table "PRODUCTS CHARACTRISTIC"
5	Temperature characteristics	Step-2, 4 After the ca ESR and le Step-3 After the ca	TEMPERATURE(°C)  20 ±2  -40 ±2  20 ±2  65 ±2  re, ESR and leakage current shall be mean apacitor being stored for 15 reakage current shall be mean apacitor shall be mean apacit	ours, capacitance and asured. min, capacitance and	<ul> <li>Capacitance change within ±5% of initial value</li> <li>Internal resistance change ≤ 50% of initial value</li> <li>Leakage current ≤ specified value</li> </ul>
6	Resistance to soldering heat	<ul> <li>Solder: HSE-02 SR-34</li> <li>Flux: 25% by weight of rosin in methanol</li> <li>Solder temperature: 260±5°C</li> <li>Immersion depth: 2.0 mm</li> <li>Immersion speed: 25±2.5 mm/sec.</li> </ul>			<ul> <li>No visible damage</li> <li>Capacitance change within ±10% of initial value</li> <li>Internal resistance change ≤ 20% of initial value</li> <li>Leakage current ≤ specified value</li> </ul>



### **PERFORMANCE**

**Test environmental conditions** 

- Ambient temperature : 25±2°C, Relative humidity : 60~70%, Air pressure : 86~106kPa

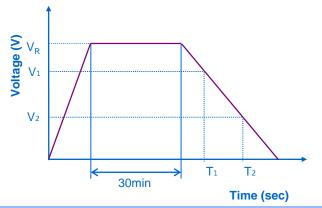
No	ITEM		TEST CONDITION		SPECIFICATION
7	Endurance	<ul> <li>Temperature : 65°C ±2°C</li> <li>Applied voltage : rated voltage</li> <li>Duration : 1000 +72/-0 hours</li> </ul>			<ul> <li>No visible damage</li> <li>Capacitance change within ±30% of specified value</li> <li>Internal resistance change ≤ 100% of specified value</li> <li>Leakage current ≤ specified value</li> </ul>
8	Shelf life	•Temperature : 65°C ±2°C • Duration : 1000 +72/-0 hours			<ul> <li>No visible damage</li> <li>Capacitance change within ±30% of specified value</li> <li>Internal resistance change ≤ 100% of specified value</li> <li>Leakage current ≤ specified value</li> </ul>
		STEP	VOLTAGE(V)	TIME (sec.)	No visible damage     Capacitance change within ±30% of specified value
	Cycle life	1	Charge to Rated Voltage	20 ± 1	• Internal resistance change ≤ 100% of specified value
9		2	Rest to Rated Voltage	10 ± 0.5	• Leakage current ≤ specified value
3		3	Discharge to Rated Voltage ×1/2	About(20 ± 1)	
		4	Rest to Rated Voltage ×1/2	10 ± 0.5	
		• Cycle	: 500,000 cycles		
10	Damp heat (steady state)	<ul> <li>Temperature: 40±2°C</li> <li>Relative humidity: 90%~95%</li> <li>Duration: 240±8 hours</li> </ul>			<ul> <li>No visible damage</li> <li>Capacitance change within ±30% of specified value</li> <li>Internal resistance change ≤ 100% of specified value</li> <li>Leakage current ≤ specified value</li> </ul>

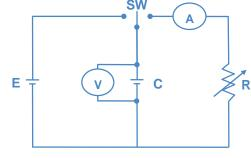
# **Measuring Method Of Characteristics**

- 1) Charging is performed by constant current followed by constant voltage charging.
- 2) Charging is performed for duration of 30 minutes at rated voltage.
- 3) Discharge use a constant current load device and measure the time for the terminal voltage to drop from  $V_1$  to  $V_2$  upon discharge at 1mA/F. ( $V_1 = 0.8 \times V_R$ ,  $V_2 = 0.4 \times V_R$ )
- 4) The capacitance can be obtained by the following equation.

$$C = \frac{I \times (T_2 - T_1)}{V_1 - V_2} (F)$$







12	ESR
12	LOIX

The AC Resistance is used.

- 1) The Frequency of the measuring voltage shall be 1kHz.
- 2) The AC current shall be from 1 to 10mA.
- 13 Leakage current
- 1) Charging is performed by constant current followed by constant voltage charging
- 2) Charging is performed for duration of 72 hours at rated voltage.
- 3) Then, Leakage current is measured by current measurement equipment.
- Please contact SAMWHA Green-Cap directly for any technical specifications critical to application.